

Pondera Solutions





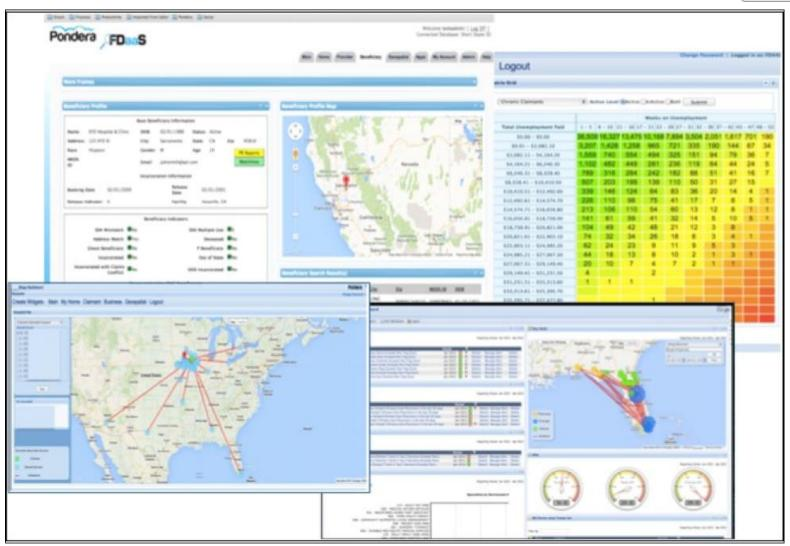


We leverage the power of Google to combat fraud, waste, and abuse in Government Programs

- Available for UI, Tax, SNAP, Medicaid, IE
- 100% hosted or cloud solution
- Integrate private business and consumer data
- Analyze employers, claimants, and claims
- Push results to integrated dashboard
- Deploy within 120 days
- Special Investigations Unit (SIU) Support

FDaaS UI Fraud Dashboard





FDaaS Video



Pondera FDaaS UI Fraud Video





- 5 years of data
- 12.2 Million Claims
- 178 Million Weekly Certifications
- 4.4 Million Claimants
- 2.5 Million Employers
- Quarterly Wage & Withholding
- Went live 9 weeks after received data

UI Fraud Flag Examples

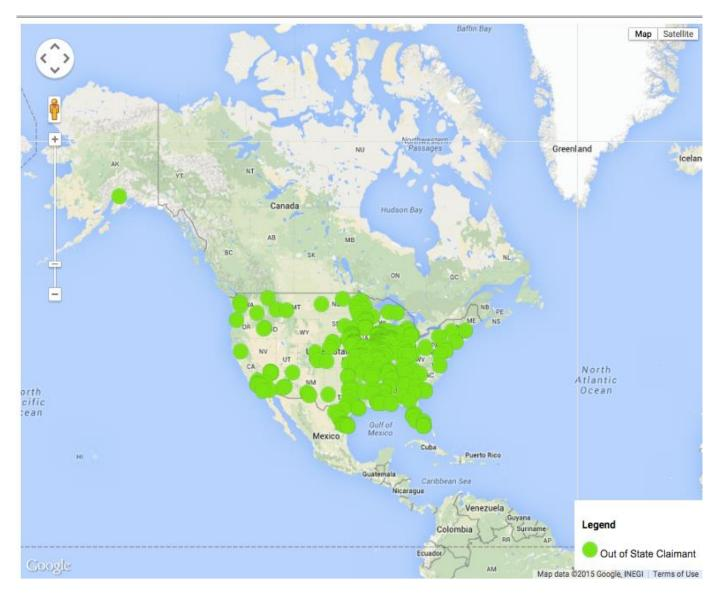
Alert Subscriptions



ENTERPRISE PARTNER Google

Out of State Claimants





Chronic Claimant Grid

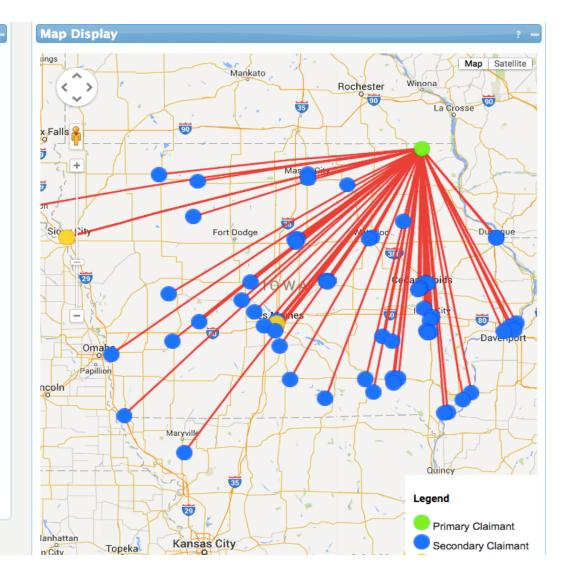
ENTERPRISE PARTNER Google

Matrix Grid											? -
Matrix Grid Type Chronic Claimants \$											
Matrix Grid Ty	Weeks on Unemployment										
Total Unemployment Paid	1 - 5	6 - 10	11 - 16	17 - 21	22 - 26	27 - 31	32 - 36	37 - 42	43 - 47	48 - 52	> 52
0-0	70862	21617	12559	6512	5775	3811	2045	2173	1415	1298	3417
0.01-2000	56924	24212	12736	4558	2634	1660	1143	987	634	507	1879
2001-4000	2993	18442	16827	7420	4930	3158	2260	1968	1188	906	2844
4001-6000	1308	1494	11963	7073	5131	3838	2793	2641	1675	1307	4325
6001-8000	572	528	1740	7299	5379	3870	2889	2841	1939	1528	5795
8001-10000	333	317	463	1267	6244	4548	2815	3000	1979	1705	7155
10001-12000	239	285	464	389	1629	5220	3450	3073	1933	1785	8125
12001-14000	29	66	102	118	182	744	2827	3159	1861	1650	8613
14001-16000	2	20	38	100	93	148	591	3513	2641	1810	9265
16001-18000	0	0	7	33	63	83	99	906	2408	2254	9706
18001-20000	0	0	2	5	50	47	57	162	651	1780	10622
20001-22000	0	0	0	1	20	46	45	65	150	495	10176
22001-24000	0	0	0	0	3	28	21	39	48	123	9376
24001-26000	0	0	0	0	0	4	22	26	36	61	8264
26001-28000	0	0	0	0	0	0	8	23	19	29	10491
28001-30000	0	0	0	0	0	0	3	19	18	19	7053
30001-32000	0	0	0	0	0	0	1	16	16	18	4590
32001-34000	0	0	0	0	0	0	0	6	12	7	3790
34001-36000	0	0	0	0	0	0	1	3	4	12	3072
36001-38000	0	0	0	0	0	0	0	0	0	6	2594
38001-40000	0	0	0	0	0	0	0	0	0	3	2133
40001-42000	0	0	0	0	0	0	0	0	0	3	1697
> 42000	0	0	0	0	0	0	0	0	0	3	7170

Claimants Sharing Attributes



Map Fi	inctions	?
Claim	ants with Shared Email	Coad Map
<u>Map</u>	Shared Email	Count
1	Email10059@email.com	65
	Email53392@email.com	30
	Email59104@email.com	20
	Email45633@email.com	15
	Email49838@email.com	15
	Email39415@email.com	15
	Email52402@email.com	15
	Email53185@email.com	15
	Email56282@email.com	15
	Email73723@email.com	15
	Email56366@email.com	14
	Email54011@email.com	14
	Email56692@email.com	14
	Email51431@email.com	14
	Email51080@email.com	14
	Email59666@email.com	14
	Email52701@email.com	14
	Email23095@email.com	14
	Email31695@email.com	14





Pondera Solutions

